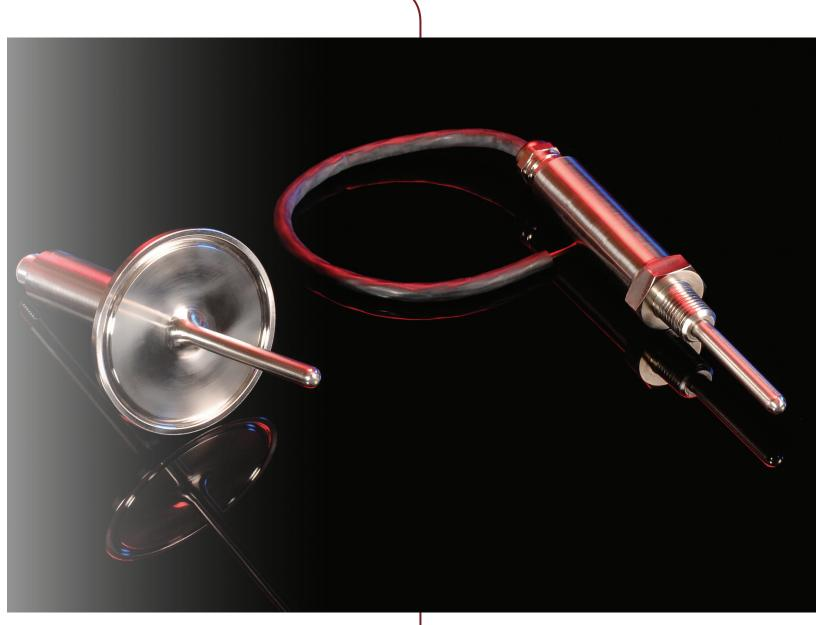


TEL-TRU Manufacturing Co. RTD PROBES WITH BUILT-IN COMPACT TRANSMITTER

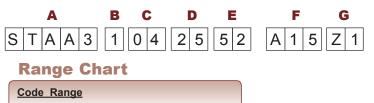






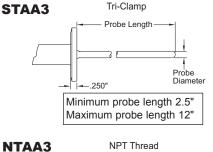
How to Order

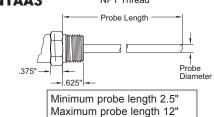
Ordering Example: Model STAA3, .187" probe diameter, 4" length, 2-1/2" Tri-Clamp connection, -50/120°F range, M-12 termination with 15' of cable, programmable built-in compact transmitter.



Standard Ranges						
<u>Code</u>	Range°F	Code	Range°C			
52	-50/120	71	-50/100			
53	-40/160	72	-50/25			
54	0/140	73	-50/50			
55	0/180	84	-40/70			
50	0/200	86	-20/120			
56	0/220	74	-10/110			
67	0/250	75	0/50			
57	0/300	95	0/60			
59	20/240	EI	0/80			
60	25/125	76	0/100			
61	50/250	77	0/150			
62	50/300					
Other ranges available on request, minimum scale Minimum span 10°C or 18°F						

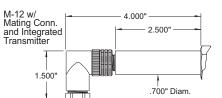
Process Connection Options






Termination Option -ST and NT

AXX





4 to 20 mA 2-wire loop powered output, with single element thin film Pt100 3-wire RTD, Accuracy Class A +/- .06% at 0°C (coefficient 0.00385)

PC programmable

Measurement Range: -60/320°F (-50/160°C)

A	MODEL	CODE	MODEL	CODE
	NTAA3	NTAA3	STAA3	STAA3
B	PROBE DIAMETER		PROBE DIAMETER	
	0.187"	1	0.187"	1
_	0.250"	2	0.250"	2
C	PROBE LENGTH		PROBE LENGTH	
	2-1/2"	02	2-1/2"	02
	4"	04	4"	04
	6"	06	6"	06
	9"	09	9"	09
	12"	12	12"	12
	15"	15	15"	15
	18"	18	18"	18
	Other as specified	XX	Other as specified	XX
	PROCESS CONNECTION		PROCESS CONNECTIO	N
D	1/2" NPT	A1	Tri-Clamp 1/2" and 3/4"	05
	1/4" NPT	A2	Tri-Clamp 1" and 1-1/2"	10
	3/8" NPT	A3	Tri-Clamp 2"	20
	Other as specified	XX	Tri-Clamp 2-1/2"	25
	TEMPERATURE RANGE		TEMPERATURE RANGE	
Ε.	See Range Chart		See Range Chart	
_	TERMINATION		TERMINATION	
F	M-12 conn. w/o mate	E00	M-12 conn. w/o mate	E00
	M-12 w/mating conn. and	AXX	M-12 w/mating conn. and	AXX
	XX feet cable		XX feet cable	
	Other as Specified	XXX	Other as Specified	XXX
G	TRANSMITTER		TRANSMITTER	
	Programmable built-in	Z1	Programmable built-in	Z1
	compact transmitter		compact transmitter	

OEM Special configurations available upon application

Microprocessor Integrated Sensor Technology (MIST™)

The key innovation of the Tel-Tru MIST[™] Series temperature sensors is a compact and programmable microprocessor based transmitter, fully integrated, and built-in to the RTD probe assemblies. Based on patented* MIST Technology, the MIST Temperature Sensors are designed for optimum accuracy and performance.

Best Value in RTD Temperature Transmitters

Compact Size

- More compact than conventional RTD and transmitter assemblies
- Easily used in environments where space is limited or access is difficult
- Electronic circuit and microprocessor are potted in a miniature stainless steel housing, only 2.5" long by 0.75" in diameter

Robust and Long Lasting

- · TIG welded construction
- Hermetic seal keeps moisture out
- Highest quality materials
 - ➤ Fully potted electronics
 - ➤ 316 stainless steel probe
- Robust construction of the transmitter housing enables it to withstand:
 - ➤ Severe vibrations
 - ➤ Harsh wash downs
 - Drastic temperature changes
 - Other severe operational conditions
- Maintenance free
- Sturdy, reusable and well designed construction for long lifespan

Easy Installation-Unique Design

- RTD element and electronics are integrated in the mechanical assembly for reduced installation time and wiring
- · No additional connection leads and hardware required
- · No connection head type transmitter housing needed
- · Direct installation into process piping or thermowell

Superior Accuracy

- Factory calibrated to a customer specified temperature range
- · Accuracy is stable over the entire measuring scale
- · The transmitter is perfectly matched to its element
- High accuracy, long term stability, consistent repeatability
- Fast response time
- The RTD element Pt100 accurate to IEC751 Class A

Traceable Calibration

- Part number, range and date is marked on the housing
 - · Calibrated to traceable standards
 - As an option, a full calibration certificate to NIST (National Institute of Standards and Technology) can be supplied

Applications


Engines

The sturdy construction makes it highly resistant to vibrations. It is ideal for use in:

- Generators
- Compressors
- Other vibrating equipment

The hermetically sealed transmitter allows it to function even in the roughest environmental conditions. It yields accurate readings in extreme temperatures, moisture, snow and rain and is suitable for any outdoor use. Common applications include:

- Pharmaceutical industries
 Food/Dairy processing
- Utilities
- Chemical plants
- Paper mills
- es Food/Dairy processir
 Refineries
 - Reinenes
 - Petrochemical plants
 - Gas pipelines



Specifications

Technical Specifications @ Vnom. = 24VDC, T ambient = 25°C, Min. Span 100°C Only for series ST100 and NT100 RTD probe assemblies with integrated programmable compact transmitter. Specifications subject to change.

Electrical Properties

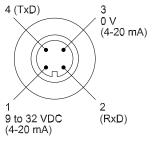
RTD, type Pt100 (α=0.00385), 3-wire Input: Sensor Temperature Ranges: See range chart for standard ranges Custom ranges available from -103 to 392°F (-75 to 200°C) Minimum span 45°F (25°C) Output: 4-20mA loop powered, linear to temperature Induced current required < 2.5mA Current limit < 25mA Power Supply: 9-32VDC, polarity protected Supply Effect: 0.001%/V ±(.25°C + 0.40% of span) with one-point Accuracy: calibration ±(.10°C + 0.10% of calibrated span) with two-point calibration² Maximum Loop Resistance: [(Vsupply - 7) / 0.025A] ohms Sensor Open Circuit: Upscale 24mA or Downscale 2.5mA Undershooting Measurement Range: Decreases to 3.5mA Exceeding Measurement Range: Increases to 23mA Switch on Delay: 2s Electronic Response Time: 1s at startup **RFI Effect:** 1% or less typical 500VDC Input/Output Isolation. Temp. Effects: ±0.001% of Span/°C Long Term Drift: <0.1% FS/Year 1. Max. error on complete span. Error at calibration point <0.1% of Span. 2. Max. error on complete calibrated span. Error at calibration points <0.1% of Span.

Mechanical Properties

Probe and Housing Material: Protection: Storage Temp. Range: Operating Temp. Range: Maximum Operating Pressure: Stainless steel 316, welded to probe IP67 (NEMA 6) -40°F to 176°F (-40°C to 80°C) -40°F to 176°F (-40°C to 80°C) 1500 PSIG Max (probe only) 500 PSIG (Tri-clamp) Polished to #4 finish per 3-A standards, 32 micro-inches max

Sanitary Surface Finish:

Electrical Connection



AXX Wiring Models NT100 and ST100 1 = Red 3 = Black Electrical connection of the compact thermometer (view from above) – M12 plug, 4-pin Pin 1: Power supply 9 to 32Vdc; Current output 4 to 20mA

Pin 2: PC configuration cable connection

Pin 3: Power supply 0Vdc; Current output 4 to 20mA Pin 4: PC configuration cable connection

Additional Products available from Tel-Tru



Bimetal Thermometers

Sanitary Bimetal Thermometers

Thermowells

Glow Dial Thermometers

Digi-Tel[™] Thermometers

Pressure Gauges

Sanitary Pressure Gauges

Check-Set[™] Thermometer Calibrators

Gas Actuated Thermometers

Vapor Tension Thermometers

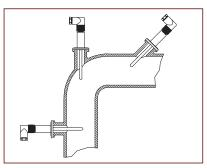
Non-Contact Thermometers

Glass Industrial Thermometers

Surface Thermometers

RTD Installation

Shown below are examples of mounting locations for various pipe sizes and configurations. *Minimum recommended insertion length* = 1"



Tel-Tru Product Warranty

Please see our limited product warranty at www.teltru.com/t-warranty.aspx





Tel-Tru Manufacturing Company

408 St. Paul St., Rochester, New York 14605 USA Phone: 585.232.1440 • 800.232.5335 • Fax: 585.232.3857 • E-mail: info@teltru.com • Web: www.teltru.com

RTDT-12Rev3 © 2014