

NON-HAZARDOUS. INTRINSICALLY SAFE. EXPLOSIONPROOF/FLAMEPROOF - ATEX/IEC

Intellis is a family of fully-integrated control monitors that provide cost-effective valve automation and intelligent networking via the major network protocols



FEATURES

- Dedicated network modules (PACs) for all major protocols.
- Simple in-field conversion of network protocols.
- Multiple housing options (resin, aluminum, stainless steel).
- Models approved for all hazardous area applications.
- Control & monitoring for rotary and linear valves
- Non-contact position monitoring by Hall effect sensors.
- Integrated pneumatic actuation control via pre-wired Falcon II solenoid valves.
- On-line predictive and maintenance-related diagnostics.
- Eliminates wiring cost of conventionallyhardwired I/O systems.
- Reduces design engineering man-hours
- Range of drive shaft options.
- Visual indication Beacon available in a choice of styles and colors.

TECHNICAL DATA

Agency approvals

Area classification Non-hazardous Intrinsically safe Explosionproof Enclosure standards (IEC) All enclosures

Network protocols supported

PROFIBUS DP FOUNDATION Fieldbus™ DeviceNET™ AS-Interface® Ver. 3.0 Enclosures 3500/8500, 3800/8800 Series 3300/8300, 3600/8600 Series 2200 Series

IP66

2200, 3500/8500, 3800/8800 Series 2200, 3300/8300, 3600/8600 Series 2200, 3500/8500, 3800/8800 Series 2200, 3500/8500, 3800/8800 Series

Engineered resin Aluminum Stainless steel

GENERAL APPLICATION

Intellis network control monitors use embedded control systems to automate valves and link field I/O to the host PLC or DCS. They incorporate all the features of standard Westlock control monitors with the addition of a network I/O module.

NON-HAZARDOUS, INTRINSICALLY SAFE, EXPLOSIONPROOF/FLAMEPROOF - ATEX/IEC

NETWORK SYSTEMS FOR VALVE AUTOMATION

Intellis is a family of field network control monitors which use embedded control systems to automate valves and link field I/O to the host PLC or DCS. They incorporate all the features of standard Westlock control monitors with the addition of a network I/O module.

Each network monitor houses two discrete Hall effect sensors for valve position monitoring, a low power solenoid valve for actuation control and a network interface module for communication via the chosen network protocol. Monitors are available for linear and rotary applications in all area classifications.

THE NETWORK MODULE

Each Intellis model contains a dedicated network module (Pac) that is integrated within its enclosure. A different Pac is factory-integrated depending upon the network protocol selected. The Pacs' modular design enables the simple conversion of units from one network protocol to another (with the sole exception of FOUNDATION FieldbusTM) in the field by authorized personnel, should the need arise.

Integrated network modules have protective diodes and optical isolation as standard.

Peripheral interface devices

- Cables
- Power supplies
- Gateways
- Repeaters
- Extenders
- Configuration tools
- Software/diagnostics
- Junction boxes

STANDARD NETWORK PROTOCOLS

The development of standard network protocols has made it possible to integrate process control components into a network effectively. DeviceNet™, AS-interface®, PROFIBUS and FOUNDATION Fieldbus™ are now the standards for interfacing discrete devices. They are proven to be extremely reliable, simple to understand and consistently cost-effective. They integrate simply with all major PLCs and DCS systems via off-the-shelf gateway interfaces.

ACCESSORIES

Westlock Controls is committed to making your network design, procurement and installation experience easier. To complement our wide array of network valve monitoring and control products, we offer a variety of accessories to meet your network connectivity and power requirements. From power supplies and cables to gateways and junctions, we've got what you need to get the job done efficiently.

SERVICES

Westlock Controls also offers expert services for the design and installation of ASi®, DeviceNet™, PROFIBUS and FOUNDATION Fieldbus™ networks. This includes the specification of all equipment from the PLC or DCS down.

Application support

- Engineering design
- Integration
- Start-up support
- Training
- Turnkey installations



Network modules



Gateway interface



Junction box



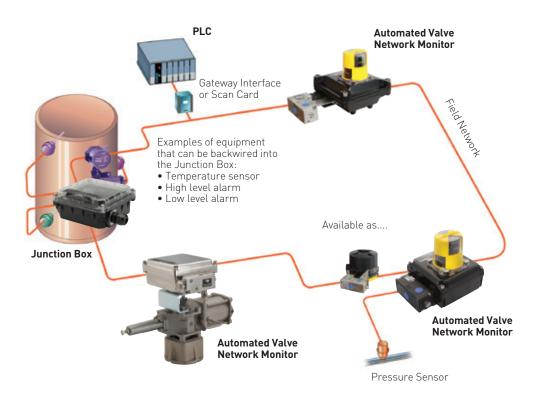
Interconnects

NON-HAZARDOUS, INTRINSICALLY SAFE, EXPLOSIONPROOF/FLAMEPROOF - ATEX/IEC

FIELD NETWORK

A field communications network comprises a specific number of network monitors interconnected by a common communications protocol. Network monitors may be placed on the field network in any physical order. Each monitor is assigned a unique address and accepts input/output signals from valve position sensors, solenoids and external devices.

Communication with a PLC, DCS or host computer is accomplished by a compatible gateway interface or scanner card.



AUTOMATED VALVE NETWORK MONITOR

The network monitor for automated valves couples directly onto the pneumatic or electric actuator. Each unit can accept input/output signals from position sensors and solenoid valves while simultaneously performing on-line diagnostics. In addition, each network monitor will interact with a comprehensive range of external field devices for control or alarm purposes.

EXTERNAL DEVICE NETWORK MONITOR

Network monitors are available for control or monitoring of non-valve related devices including sensors, alarms, actuators, indicating lights, etc. Depending on the protocol, each stand-alone network monitor is capable of accepting up to six external devices within the primary control network.



PROFIBUS 2200, 3500/8500, 3800/8800 SERIES

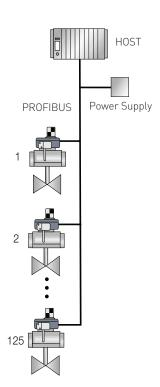
PROFIBUS (Process Field Bus) has been a standard for field bus communication in automation technology since it was first developed in 1989.

PROFIBUS

Twisted pair for communications, two wires for power
1200 m (3960 feet) trunk
32/segment; 126/system using repeaters
1125/system
120 mA
All PLCs and DCS supporting the PR0FIBUS protocol
Peer to peer and cyclic Master/slave
CRC check
Linear, prefered, drops allowed @ Baud rates below 500 kbps
9.6, 19.2, 93.75, 187.5, 500, 1500, 12000 kbps
No
Yes

- 1. Please contact your sales office for guidance on selecting the best possible combination for your control and monitoring requirements.
- $2. \ \ See \ Hazardous \ area \ classification \ technical \ bulletin \ for further \ information \ on \ global \ standards.$







FOUNDATION FIELDBUS™ 2200, 3300/8300, 3600/8600 SERIES

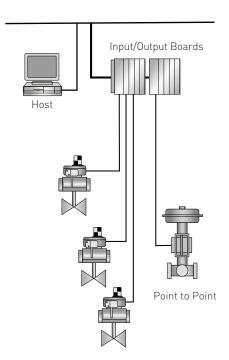
Foundation Fieldbus is an all-digital, serial two-way communications system that is an open architecture, developed and administered by the Fieldbus Foundation.

FOUNDATION FIELDBUS™

Physical media	Two wire cable (communications and power)
Maximum distance	1900 m (6720 feet) including spurs
Maximum network monitors per system	6/segment if bus powered & IS; 12/segment if bus powered & non-IS; 32/seg. if neither bus powered nor IS
Maximum I/O points per system	192/system
Current consumption per network monitor	18-24 mA IS
Interface capability	All PLCs and DCS supporting the FF protocol
Communications method	Peer to peer
Error checking	Manchester encoding
Network topology	Daisy chain, trunk/drop (spurs), branching drop (spurs), point to point
Transmission speed	31.25 kbps
Redundancy	Yes
Valves specific diagnostics	Yes

- 1. Please contact your sales office for guidance on selecting the best possible combination for your control and monitoring requirements.
- 2. See Hazardous area classification technical bulletin for further information on global standards.







DEVICENET™ 2200, 3500/8500, 3800/8800 SERIES

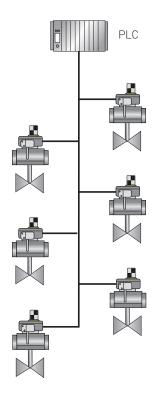
 $\label{eq:decomposition} Device Net^{\text{TM}} \ \text{is an open device network standard based upon proven Controller Area Network (CAN) technology.}$

DEVICENET™

DEVIOLITEI	
Physical media	Twisted pair for communications, two wires for power
Maximum distance	1600 ft.(485 m) trunk + 512 ft. (155 m) drop
Maximum network monitors per system	63/network; 2 networks/system
Maximum I/O points per system	378/network plus optional 4/20mA analog I/O 756/system
Current consumption per network monitor	45 mA + 20-25 mA/coil
Interface capability	All PLCs and DCS with DeviceNet™ Interface
Communications method	Master/slave multimaster, peer-to-peer
Error checking	CRC check
Network topology	Zero drop, trunk/drop, daisy chain, branch
Transmission speed	125 kbps, 250 kbps, 500 kbps
Redundancy	No
Valves specific diagnostics	Yes

- 1. Please contact your sales office for guidance on selecting the best possible combination for your control and monitoring requirements.
- 2. See Hazardous area classification technical bulletin for further information on global standards.







AS-INTERFACE® VER. 3.0 2200, 3500/8500, 3800/8800 SERIES

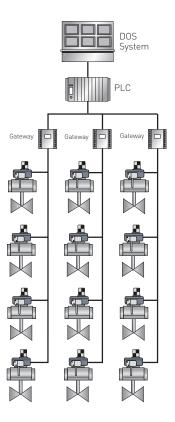
The AS-Interface® protocol was developed by a consortium of major European companies. Designed specifically for use in low level automated systems, AS-i can communicate via a gateway to most higher-level bus systems such as DeviceNetTM, Modbus® and PROFIBUS.

AS-INTERFACE® VER. 3.0

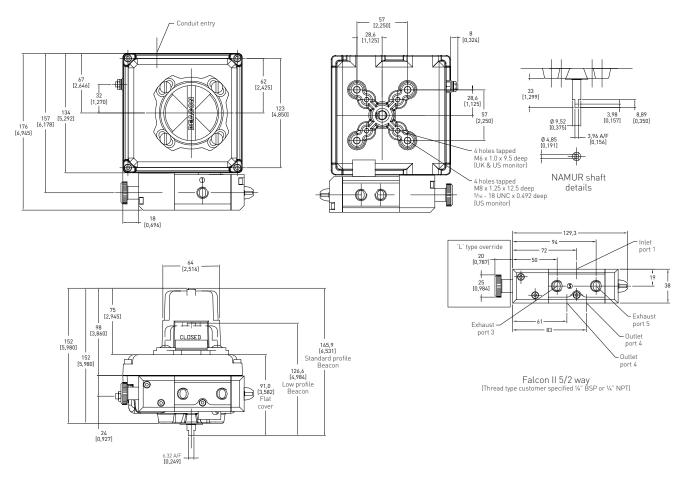
Physical media	Two wire cable (communications and power)
Maximum distance	300 ft. (90.9m) 900 ft. (273 m) with repeater
Maximum network monitors per system	62/network with 2.1 Master ,1 network/system
Maximum I/O points per system	434/network, 434/system
Current consumption per network monitor	(2 in/2 out) 11 mA (power) - 59 mA (1 in/1 out)
Interface capability	All PLC's and DCS with ModBus®, DeviceNet™, PR0FIBUS port
Communications method	Master/slave with cyclic polling
Error checking	Control sum, parity
Network topology	Trunk/drop, zero drop
Transmission speed	167 kbps
Redundancy	No
Valves specific diagnostics	No

- 1. Please contact your sales office for guidance on selecting the best possible combination for your control and monitoring requirements.
- 2. See Hazardous area classification technical bulletin for further information on global standards.





ALUMINUM AND STAINLESS STEEL ENCLOSURE DIMENSIONS



Dimensions in mm, imperial dimension (inches) in parentheses

TECHNICAL SPECIFICATIONS

Materials of construction

Materials of construction		
Enclosure	Aluminum with powder coat finish	
	Stainless steel with electropolished finish"	
Shaft and hardware	Stainless steel	
Beacon visual indicator	Co-polyester	
Bushing	Oil impregnated bronze (aluminum enclosure)	
	Nylon (stainless steel enclosure)	
Drive shaft		
Westlock standard	Double-D with 1/4" A/F	
NAMUR standard	NAMUR standard VDI/VDE 3845	

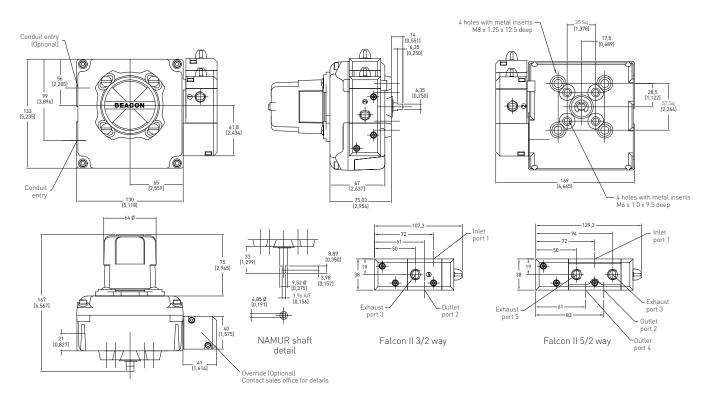
NOTES

- 1. Intellis control monitors are available with a choice of conduit entries. Please see the selection guide for standard entries
- $2. \ \ \text{Please consult your sales office for any other requirements}$

SOLENOID VALVES

The Falcon range of solenoid valves allows you to choose the material, voltage, number of ports, number of coils and C_{ν} to best suit your application. See the Falcon II data sheet for more information.

ENGINEERED RESIN ENCLOSURE (SINGLE COIL) DIMENSIONS



Dimensions in mm, imperial dimension (inches) in parentheses

TECHNICAL SPECIFICATIONS

Materials of construction

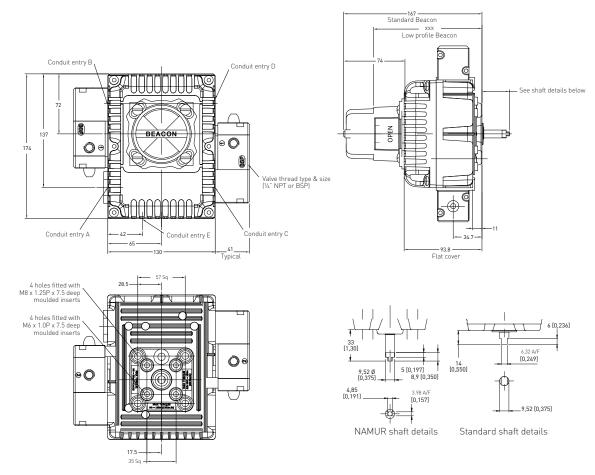
Enclosure	Engineered resin
Shaft and hardware	Stainless steel
Beacon visual indicator	Co-polyester
Bushing	Nylon
Drive shaft	
Westlock standard	Double-D with 1/4" A/F
NAMUR standard	NAMUR standard VDI/VDE 3845

NOTES

- Intellis control monitors are available with a choice of conduit entries. Please see the selection guide for standard entries
- 2. Please consult your sales office for any other requirements

SOLENOID VALVES

The Falcon range of solenoid valves allows you to choose the material, voltage, number of ports, number of coils and $C_{\rm V}$ to best suit your application. See the Falcon II data sheet for more information.



Dimensions in mm, imperial dimension (inches) in parentheses

TECHNICAL SPECIFICATIONS

ма	ter	ıaıs	ΟŢ	const	ructio	n
_						


Enclosure	Engineered resin
Shaft and hardware	Stainless steel
Beacon visual indicator	Co-polyester
Bushing	Nylon
Drive shaft	
Westlock standard	Double-D with ¼" A/F
NAMUR standard	NAMUR standard VDI/VDE 3845

SOLENOID VALVES

The Falcon range of solenoid valves allows you to choose the material, voltage, number of ports, number of coils and C_{ν} to best suit your application. See the Falcon II data sheet for more information.

- 1. Intellis control monitors are available with a choice of conduit entries. Please see the selection guide for standard entries
- 2. Please consult your sales office for any other requirements

SELECTION GUIDE





Westlock. We reserve the right to change designs and specifications without notice.